



Pedestrian MAGSTOP



Retractable MPR 112

Technical Data:	Туре	MPR 112 (200)	MPR 112 (250)	MPR 112 (280)
Motor drive		MHTM®	MHTM [®]	MHTM®
Opening-/Closing time :				
Acryl	sec.	-	0,35	-
Soft Flap/Teleskop	sec.	0,4	0,3	0,6
Protection	IP	32	32	32
Power supply	V	115–240	115–240	115–240
Frequency	Hz	50–60	50-60	50–60
Length	mm	1300	1300	1300
Width	mm	200	250	280
Height	mm	1035	1035	1035
Aisle width	mm	520	520	960-990*
*960 = 50 mm Gap 990 = 80 mm Gap				

Product Description

The pedestrian retractable barrier series type MPR (Magnetic Pedestrian Retractable) is designed to control pedestrians entering or exiting restricted areas, usually under surveillance in low security situations. Personal surveillance is therefore recommended as the barrier can be breached.

Three different models are available. The standard model has an aisle width of 520 mm and the wide lane disabled model has an aisle width of 960-990 mm.

The construction consists of sheet metal housings that can be extended with intermediate parts to a user-defined line configuration corresponding to the needs, e. g. in case of a high throughput.

The aisle is blocked by means of a retractable triangular wing made of an aluminum core construction covered by PU-foam. Alternatively an acrylic glass wing is available. After an opening pulse the wing retracts into the housing, consequently the aisle is completely clear. It closes immediately after passage or after an adjustable time -out.

The opening and closing times of the wings are from 0,3 - 0,6 sec., dependent on the type of wing used.

Typical Fields of Applications

• Train stations

- Airports
- Sports stadiums
- Museums
- Company entries
- Swimming pools
- Public convenience

Housing

The construction consists of different segments bolted together. The middle segment contains the controller and drive unit. The middle segment has two hinged locked doors providing access to the controller and drive mechanism.

Various optional access control devices (such as card readers, finger print readers etc.) can be accommodated on a stainless steel fascia panel located at each end segment of the pedestrian barrier.

At each barrier end (entry side) you will find a so called LED Gate End Display (GED) that displays the current operational state to the user. Green arrow for entry free, red cross for passage locked.

This design is for indoor installations and made of polished 430 stainless steel with protection class IP 32.

Dimensions

MPR 112 (200): Length Width Height Aisle width	1300 mm 200 mm 1035 mm 520 mm
MPR 112 (250) : Length Width Height Aisle width	1300 mm 250 mm 1035 mm 520 mm
MPR 112 (280) : Length Width Height Aisle width	1300 mm 280 mm 1035 mm 960–990 mm

Description of the gate wings

The 250 mm model is available with two wing types, that are either a composition of an aluminum core with PU-foam coating or alternatively a 20 mm acrylic glass.

Only this patented construction allows to block an aisle of 960/990 mm with the slim housing width of 280 mm.

The level of hardness for the soft wing will be approx. 55 shore as standard.

With the use of soft wings the risk of injury or damage is minimized, even in the event of a

Info number: MF 5721/E Subject to technical modifications



visitor running into the closed retractable barrier. Furthermore, a significant increase of the opening und closing time can be achieved, resulting in a much better tailgating behavior to reach to the customer's advantage.

Motor Drive

Our new developed and patented Magnetic High Torque Motor MHTM[®] with resolver technique is the key of the drive unit. The DC motor allows a direct drive of the gate wing without additional gear.

In connection with the new universal MBC controller we can provide functional features that are very useful and expedient for our customers. The motor offers numerous benefits including a near noiseless operation, smallest dynamic impact forces, impact detection, lowest abrasion and highest opening- and closing times.

The impact detection interrupts the closing operation in the event that the wing is obstructed. In this event the wing reverses (opens automatically). Impact detection helps to eliminate any possible injury or damage on luggage.

In the closed mode operation the wings will be locked by means of a lever system.

The wings automatically open when power fails and thus free passage is ensured.

The MHTM[®] motor operates under constant power in the home position; therefore the heat dissipated prevents any condensation and prolongs the life of the motor.

Safety

For prohibition of an early or unintentional closing, e.g. if accompanied luggage remains in the housing area, the housings are fitted with light beams. The closing pressure is far under the legal requirements, therefore with our soft wings the risk of injury or damage is minimized, even in the event of a person running into the closed retractable barrier.

Logic Functions

The barrier can be operated in two different functional modes:

Mode 1 is a single closed mode, that is controlled via safety beams for safety and fast closing function. Furthermore, the GED (Gate End Displays) are controlled compliant to the logic.

Mode 2 is fitted with two additional light beams installed at the both barrier ends.

Mode 2 additional functions:

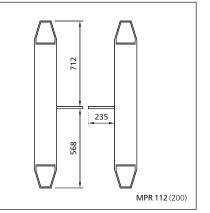
- Lock of the card reader when a person entering the barrier.Activation of alert in case of entering
- without booking (access control)
- Automatic opening
- Controlling of the GED

Magnetic Automation Corp. 3160 Murrell Road Rockledge, FL 32955, USA Phone: +1 321 635 8585 Fax: +1 321 635 9449 eMail: info@magnetic-usa.com Magnetic Automation Pty. Ltd. 14 A Tullamarine Park Road Tullamarine, VIC 3043, Australia Phone: +61 39 339 2900 Fax: +61 39 339 2999 eMail: info@magnetic-oz.com Magnetic Control Systems (Shanghai) Co. Ltd. 999 Ning-qiao Road, Bldg. 2W/1F Pudong New Area Shanghai 201206, China Phone: +86 21 58 34 17 17 eMail: china@ac-magnetic.com

2

Magnetic Control Systems Sdn.Bhd. No.17, Jalan Anggerik Mokara 31/54 Kota Kemuning, 40460 Shah Alam Selangor Darul Ehsan, Malaysia Phone: +60 3 5123 0033 Fax: +60 3 5124 0500 eMail: info@magnetic.com.my Magnetic Autocontrol Pvt. Ltd. "Sree Krishna Leela" Apt.3, IFloor, II Main Road, R A Puram Chennai- 600 028, India Phone: + 91 4442111222 Fax: + 91 4442111221 eMail: magneticsales@vsnl.net

280

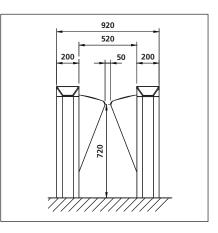


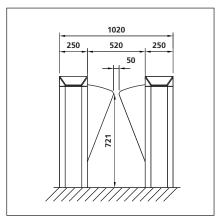
712

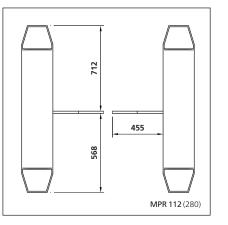
568

235

MPR 112 (250)







520

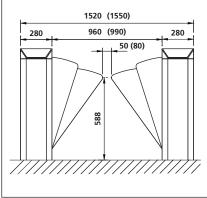
50

250

520

280

250



960 (990)

588

Lane configuration example with different aisle width

50 (80)